

St. Luke's Fellowship Hall Photo Update 5/29/18



<u>Exterior – Breezeway</u>

Ceiling primed & painted








Exterior – Youth Center Left Side

Cedar wood siding primed Waiting for color decision







Exterior – Youth Center Right

Cedar wood siding primed Waiting for color decision








<u>Interior – Youth Center</u>

Drywall patching & sanding in progress All 2x6 beams installed Remaining light fixture demo complete








<u>Interior – Youth Center Left</u>

Ceiling grid installed Light Fixtures installed Grilles and duct work








<u>Interior – Youth Center Right</u>

Ceiling grid installed Light Fixtures installed







<u>Interior – Youth Center</u>

Drywall finishing & sanding in progress Floor scarified







Game Room

Can lights installed Grilles installed Drywall finishing & sanding in progress







<u>Café</u>

Can lights installed Grilles installed Drywall finishing & sanding in progress







Exterior

Stucco replaced fresh air louvers Trim added








Security Lobby

Stucco complete PH Tested, not ready to paint yet







Security Lobby

Trim added to match Youth Center







Week of 5/21/18:

- Drywall
 - Finishing
 - Install final 2x6 for skylight shades
- HVAC
 - Duct work
 - Grilles
- Stucco
 - Finished stucco
- Electrical
 - Above ceiling work
 - Above Ceiling inspection for hard ceilings PASSED 5/25
- Flooring
 - Demo & scarify
- Millwork
 - Field measure
 - Reviewed samples with Doug
- Windows
 - Field measure
- Paint
 - Primed Exterior Wood Siding
 - Painted Youth Center breezeway ceiling

Week of 5/28/18:

- Drywall
 - Finishing & Sanding
- Concrete
 - AC area Demo fence & remaining concrete
- Paint
 - Continue painting
- HVAC
 - Continue grilles
- Electrical
 - Lighting control panels need to confirm with St. Luke's



